



Oilfield chemicals

Market Development Opportunities

> Daydream & Dynovel Highlight

Cologne, Shanghai, Philadelphia, 2014

Confidential document, 1 October 2014



What are the difficulties of working in the Oil & Gas production industry?





As a producer of chemicals, you want to...



• Improve products and technologies by:

- Extending your Product Portfolio
- Adapting the chemicals portfolio to the constant changing technologies in the Oil & Gas exploration and production
- Revisiting the oilfield chemicals requirements that might fit use your chemical intermediates features
- Have quicker access to prospective customers by:
 - Having direct connections to Blenders, Oilfield Services Companies, NOC or IOC companies
 - o Improving your Channel-To-Market organization and design capabilities
 - Identifying the most suitable players to strategically partner with in the fields of oil and gas technologies
- Support your strategy planning by:
 - Developing your Production Assets and being able to estimate capacity
 - Having an updated understanding of your competitors activities in Asia, Europe, North America and South America

Daydream provides a unique portfolio of Consulting Services to help you answer your questions.





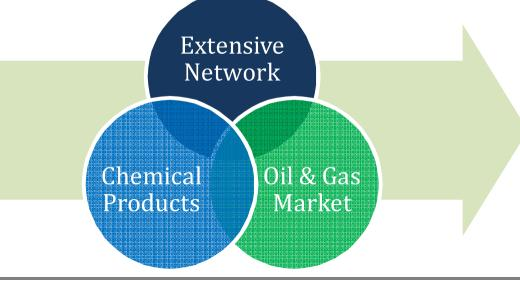
- Support your growth activities by:
 - o Identifying new suppliers in expanding regions
- Search for innovative technologies to meet your evolving needs by:
 - Identifying green chemistries that can replace hazardous products
 - Sourcing new chemical products with innovative technical features (technology transfer to Oil & Gas)
- Provide your In-field Services partners formulation support such as:
 - Hydraulic fracturing formulations
 - o Improved Oil Recovery
 - o Enhanced Oil Recovery...

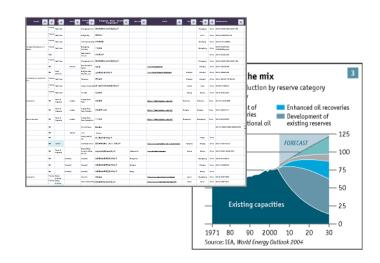
Daydream provides a unique portfolio of Consulting Services and knowledge to help you to answer your questions.





- With 15 years of global projects in the Consulting Industry dealing with:
 - A variety of chemicals products & technologies,
 - Combined with its deep understanding of the Oil & Gas market's structure & organization
 - $\circ~$ As well as its extended network of experts and key industrial players
- We have developed a strong expertise in the Oil & Gas Industry which enables us to build a global comprehensive master Database which:
 - Is dedicated to this Industry and correlating key players/activity/chemicals/properties
 - $\circ~$ Aims at facilitating the development of New Business opportunities for our clients.







Actions

Tool A: Mapping of Oilfield Chemicals (OFC) players & products

Bring growth to your business by expanding the applications and prospective customers which are out of your traditional lists

Daydream's Services

Unique consulting service portfolio to answer your questions

Tool B: Market Focus on specific topics

Bring growth to your business by further understanding specific chemicals provided by your company and their targeted markets



Market Analysis & Synthesis

Specific Questions & Issue Analysis

Specific Database : Group of Products + Applications + Suppliers + Contacts ID

> **Database : All Products + Applications + worldwide Suppliers**

Tool, A: Mapping of OFC players & products



Daydream's Services

Unique consulting service portfolio to answer your questions



Tool A: Mapping of OFC players & products: Bring growth to your business by expanding the applications and prospective customers which are out of your traditional lists

Tool B: Market Focus on Specific topics

Specific Database : Group of Products + Applications + Suppliers + Contacts ID

> **Database : All Products + Applications + worldwide Suppliers**

Tool A: Mapping of OFC Players & products

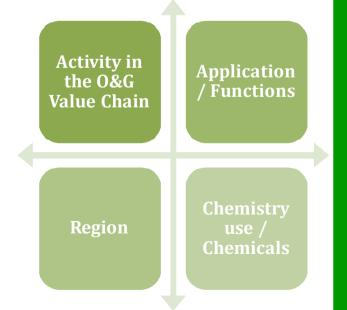




There are dozens of functions and hundreds of types of OFC applied in all steps of Oil & Gas productions, how can you make sure that you have a full understanding about the positioning of your products in the value chain?

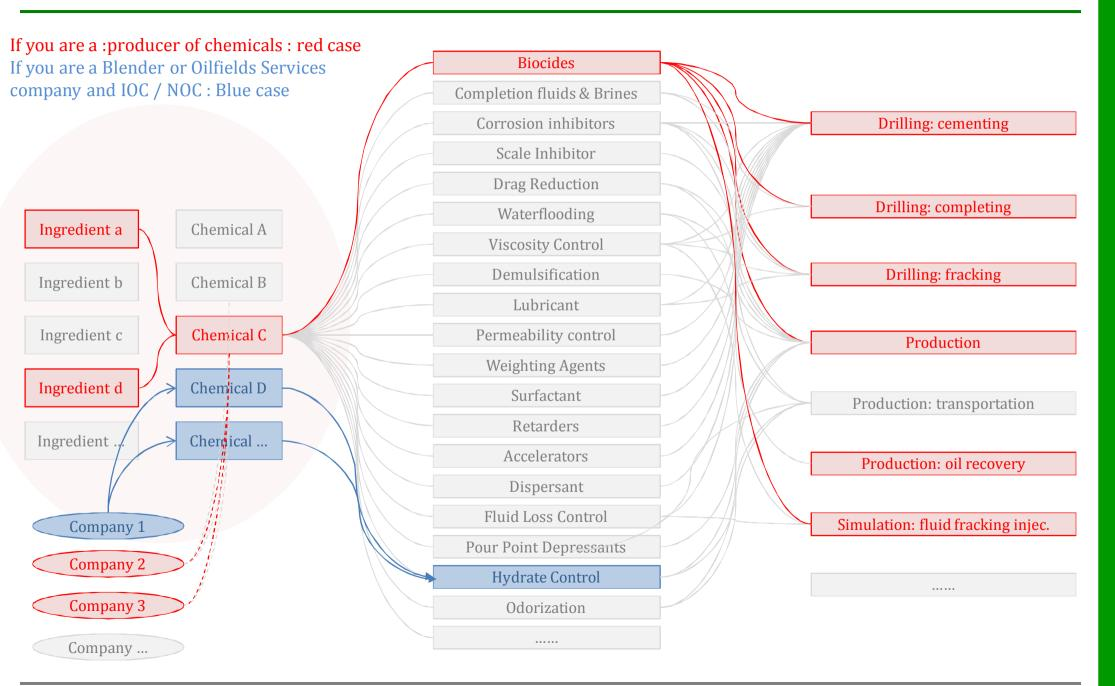
- If you want to source specific chemicals for developing new formulations
- If you want to further understand the positioning of your competitors in the Value Chain
- If you want to identify a business opportunity for your product portfolio based on a function requested by the Oil & Gas market
- If you want to have an overview of who is operating and where

We are able to build a tool which maps the Value Chain of the Oil & Gas industry as well as a comprehensive list of players segmented by Applications and/or Region in the Value Chain





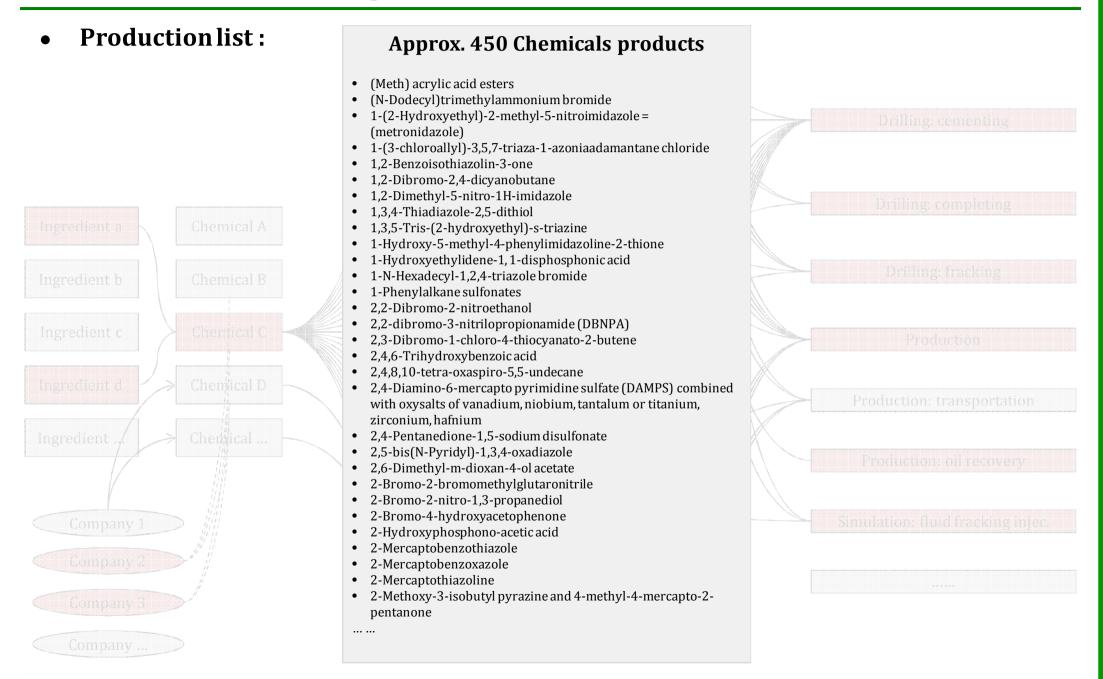






List of chemicals products







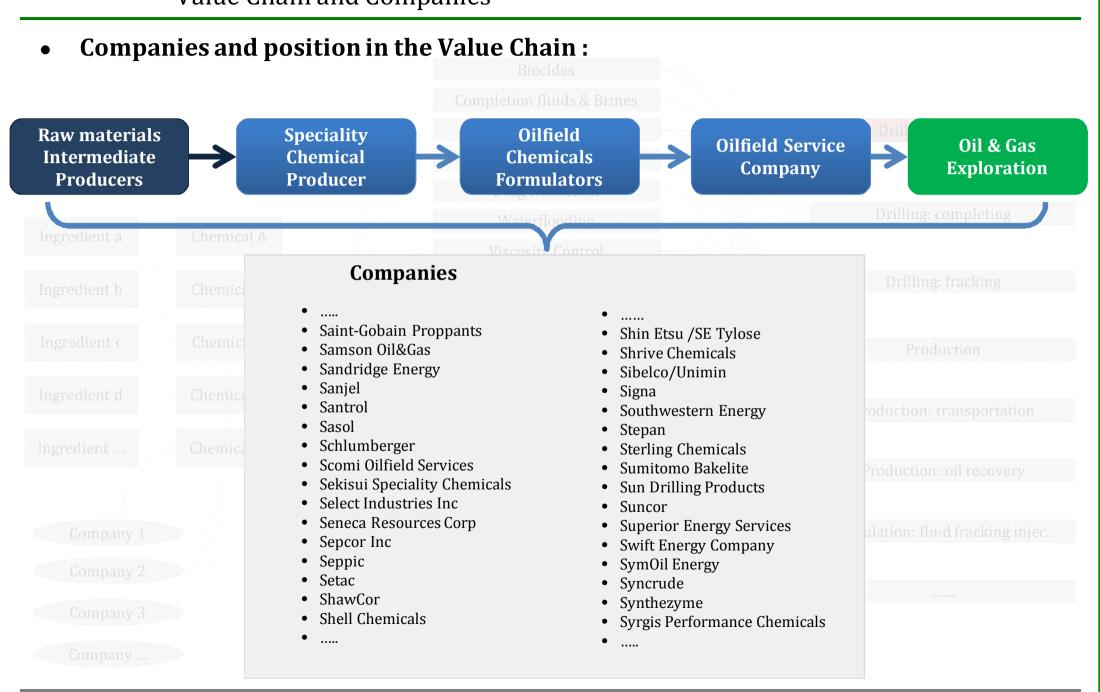


• Functions :













Results illustration

• Illustration of Mapping results :

Relation between Chemical Manufacturers, Chemicals Products, Functionary Application

Raw material or intermediate	Company	Chemical Product	Function	Application	10Nr Segment
Bauxite	Saint-Gobain Proppants	Sintered Bauxite	Ceramic Proppants	Fracturing Fluids	Hydraulic fracturing
Phenol	Santrol	Phenol Formaldehyde coating	Resin Coated Proppants	Fracturing Fluids	Hydraulic fracture
Acrylamide	Santrol	Polyacrylamide coating	Self Suspending Proppant	Fracturing Fluids	Hydraulic fracturing
Fatty alcohol	Sasol	Fatty alcohol Ethoxylates	Surfactants	Drilling Fluids	Stimulation & production

Our research direction

Relation between Oilfield Service companies and Value Chain Segment:

Oilfield Service company	O&G Segment	Proprietary Products/Technologies	Characteristic
Sanjel	Hydraulic fracturing	Fracturing Fluids	$N_{\rm 2}$ energized , Visco-Elastic Surfactant based fracturing fluid
Sanjel	Hydraulic fracturing	Fracturing Fluids	Borate basaed fracturing fluids
Saniel	Canadian Oil Sand	Thermal Cementing	
			Our research direction

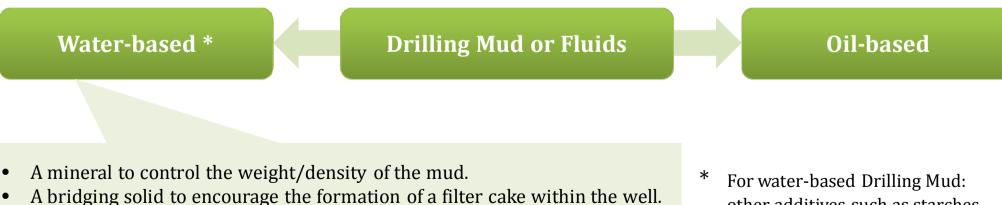




• Example of data: Drilling Fluids

o Role:

- Cool and lubricate the drill bit, increasing the rate of penetration during drilling
- Provides sufficient hydrostatic pressure to prevent the escape of gas and oil during drilling.
- Ensures the well remains clear by transporting rock cuttings to the surface and preventing rock dispersion.
- Prevents fluid and solid invasion into the rock formation.
- Stabilizes the well as it is being drilled, thereby avoiding damage to the production zone



- Wetting and thickening agents to tailor the rheology of the mud.
- Salts to aid well stabilization particularly for shale formations for oilbased muds these salts are contained in aqueous emulsion droplets.
- For water-based Drilling Mud: other additives such as starches and polymers may also be used, for example to prevent fluid loss, particularly when drilling shale.



Example: Drilling fluids – focus on value chain



• Example Drilling Fluid	s					
	Company name	Location	Chemicas/	Function	Contact name	Activity
Chemicals/	Dalian Xingyuan Chemistry	China	DBPNA	Riocide RATION:		
Ingredients suppliers	Deep South Chemical	USA	Thiocarbamate	TION		
	DOW Chemical	USA	Glutaraldehyde	Biocide		
Drilling Mud or						
Fluids formulators \leq	MacLube Oil Co	USA				
Fiulus for infutators	M-I SWACO					
Drilling & Sorvico	Anton Oilfield Services	China				
Drilling & Service	Baker Hughes	USA				
Companies						

Conclusion : We are able to provide you with a comprehensive list (*) of current players in every step of the Oil & Gas Production chain. Whether providing, formulating or buying every possible chemical involved in the process.

(*) List illustration :

- Chemistry Product Function for Oilfield Chemicals
- Company Raw material (sometimes) Product/Function- Applications
- Chemical Manufacturer their Chemistries Product Function Applications
- Oilfield Service Company Application fields O&G Segments + proprietary technologies Innovations

Daydream's Services

Unique consulting service portfolio to answer your questions



Actions

Tool B: Market Focus on specific topics Bring growth to your business by further understanding of specific chemicals provided by your company and their target markets



Market Analysis & Synthesis

Specific Questions & Issue Analysis

ToolA: Mapping of OFC Players & products





"In the oil service and drilling markets, one year is quite a while, two years is a long time, and five years is an eternity. Things can change very quickly in this cyclical business"

- The US shale oil & gas market has confirmed this old rule:
 - Massive step changes have occurred in shale development methods, now unlocking extraordinarily difficult-to-access O&G resources at a pace unimaginable only five years ago
 - $\circ~$ Shift from shale gas to shale oil
 - Environmental pressure & water scarcity
- If your last update about shale gas is > 3 years old , it's time to REVISE!
- If you want to evaluate the potential of your products which could be used in new technologies of oil production & exploitation...

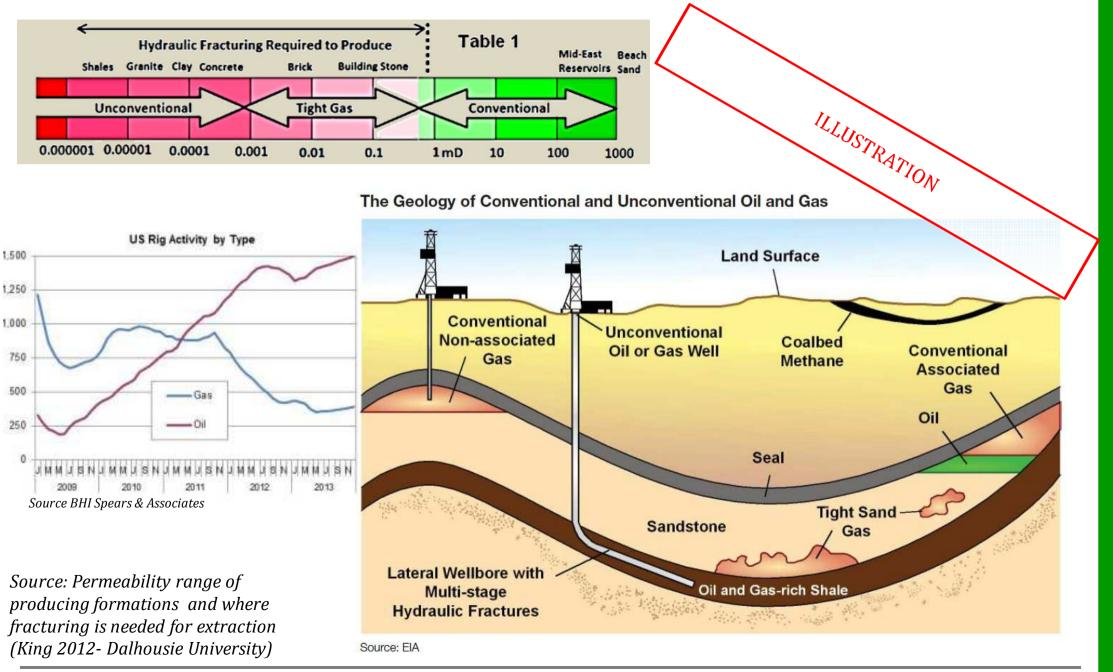
Daydream is specialized in designing tailor-made market assessments on the Chemicals Oil & Gas market, from macro to micro point of views and Business Strategy Design.



Tool B: Market Focus on specific topics

Illustration of our knowledge on O&G market



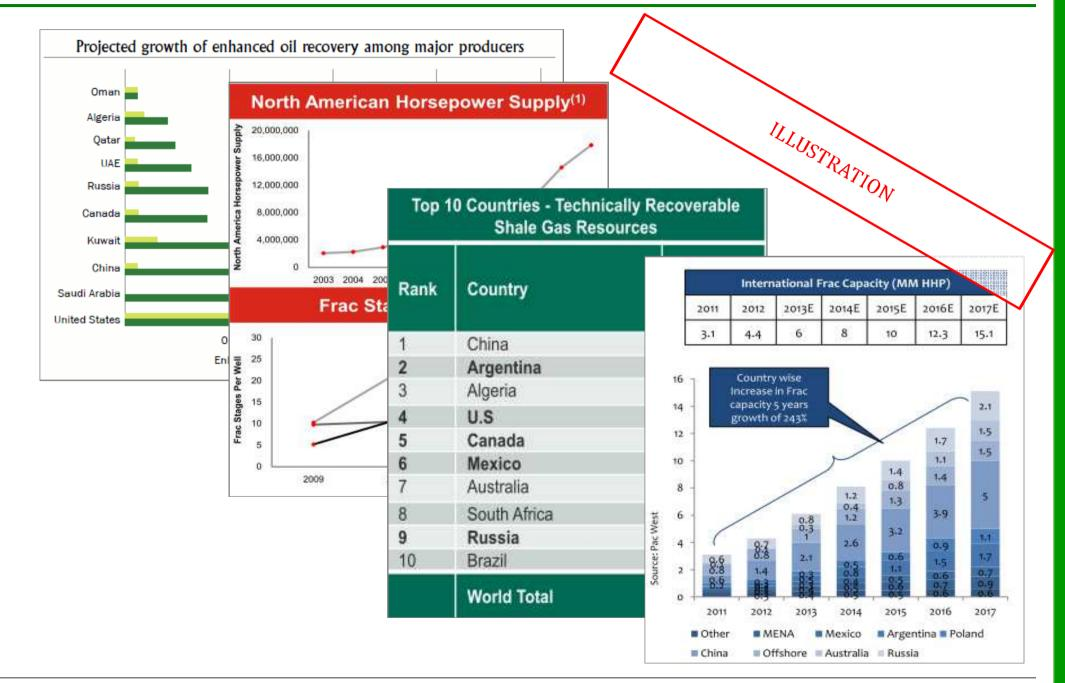




Tool B: Market Focus on specific topics

Illustration of our knowledge on O&G market










- Global hydraulic fracturing market in 2011: \$31 billion (CAGR 10% 2012-2017)
- North America holds 90% of the global hydraulic fracturing production
 - US is the largest market followed by Canada, China, Russia and Argentina.
 - US Oilfield Service companies Halliburton, Schlumberger, Baker Hughes, Weatherford, Trican, Champion Technologies (Ecolab) and Flotek are leading suppliers of fracturing services and in-house developed chemical solutions.
 - o These leading companies operate worldwide and have local cooperation e.g. in China.
- Main challenges for hydraulic fracturing market:
 - Rapid depletion of reservoirs production squeezes profitability
 - Cost pressure: low US gas prices have turned shale gas boom into a shale oil boom
 - High water and energy consumption (for pressure pumps)
 - Public concerns about environment & workers health (silica dust) impacts
- Main trends in hydraulic fracturing market
 - \circ Shift to less water demanding fracturing fluids e.g. energized fracturing fluids (N₂ /CO₂)
 - Recycling of all water back into the fracturing fluid circuit
 - $\circ \ \ \ Improved environmental profile of \ chemicals throughout the \ entire \ process$







Daydream & Dynovel Presentation

Cologne, Shanghai, Philadelphia, 2014





- B to B services delivering concrete Marketing and Business Development solutions readily operational for your business by providing you with a highly skilled and efficient team of Consultants.
- We bring the best services, geographical coverage, flexibility and efficiency to our worldwide clients. We provide the best local teams in each region (North America, Europe and Asia) and leverage the same global proven methods and tools that have been developed by Daydream for more than 15 years to deliver high quality results!







Oilfield chemicals Market Development Opportunities

www.daydream.eu contact@daydream.eu

Your contact in North America: Stephanie.lorini@dynovel.com Your contact in Europe: Jean-pierre.molitor@daydream.eu Your contact in Asia: Yusi.chen@daydream.eu

Confidential document, October 2014

© Daydream. All rights reserved. Confidential

Cologne, Shanghai, Philadelphia, 2014